# PF Series 5 Tumbler Miniature Snap-in Switchlocks

### Features/Benefits

- Snap-in mounting
- Multi-pole and multi-position
- Positive detent

### Typical Applications

- Computers
- Point-of-sale terminals
- Instrumentation





### **Specifications**

CONTACT RATING: Q contact material: 4 AMPS @ 125 V AC or 28 V DC; 2 AMPS @ 250 V AC (UL/CSA). See page M-30 for additional ratings.

ELECTRICAL LIFE: 10,000 make-and-break cycles at full load. CONTACT RESISTANCE: Below 10 m  $\Omega$  typ. initial @ 2-4 V DC, 100 mA, for both silver and gold plated contacts.

INSULATION RESISTANCE:  $10^9 \Omega$  min.

DIELECTRIC STRENGTH: 1,000 Vrms min. @ sea level.

INDEXING: 45°: 3 positions, 90°:2 positions.

#### **Materials**

LOCK: 6/6 nylon with matte finish (UL 94V-2), black,

5 tumbler, single bitted lock with integral detent mechanism.

KEYS: Two nickel plated brass keys with black plastic head.

SWITCH HOUSING: 6/6 nylon (UL 94V-2).

CONTACTS & TERMINALS: Q contact material: Copper, silver plated. See page L-30 for additional contact materials.

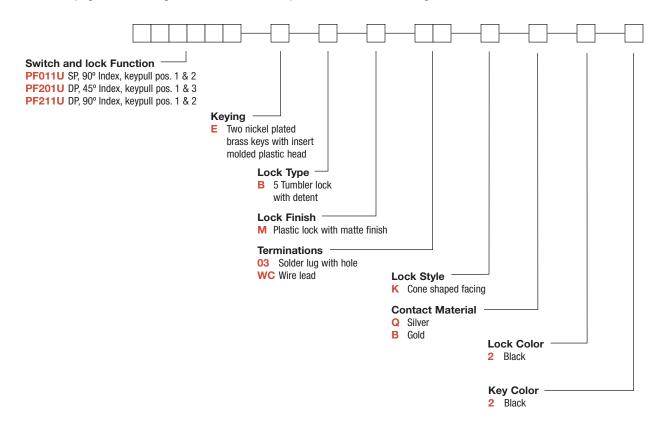
TERMINAL SEAL: Epoxy.

NOTE: Any models supplied with Q or B contact material are RoHS compliant.

**NOTE:** Specifications and materials listed above are for switchlocks with standard options. For information on specific and custom switchlocks, consult Customer Service Center.

### **Build-A-Switch**

To order, simply select desired option from each category and place in the appropriate box. Available options are shown and described on pages L–28 through L–30. For additional options not shown in catalog, consult Customer Service Center.





Dimensions are shown: Inch (mm) Specifications and dimensions subject to change

## **PF Series**

# 5 Tumbler Miniature Snap-in Switchlocks

#### **SWITCH AND LOCK FUNCTION**

SINGLE & DOUBLE POLE SWITCHES							
		CONNECTED TERMINALS					
NO. POLES	MODEL NO.	POS. 1	POS. 2	POS. 3	KEY PULL POSITIONS	LOCK CONFIGURATION	INDEXING
DP	PF201U	8-1, 4-5	1-2, 5-6	2-3, 6-7	Positions 1 & 3	POS. 1 2 3	45°
SP DP	PF011U PF211U	8-1 8-1, 4-5	1-3 1-3, 5-7		Positions 1 & 2	POS. 1	90°

All models with all options when ordered with 'Q' contact material.

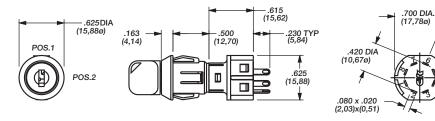
#### **LEGEND**

- = Detent Positions (45° or 90°)
- = Key pull possible in these positions.
- = Stop Positions

#### TERMINAL NUMBERS



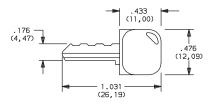
Terminal numbers molded on housing.



Part number shown: PF011UEBM03KQ22



TWO NICKEL PLATED BRASS KEYS WITH INSERT MOLDED PLASTIC HEAD



Key part number	: 334C1004102
-----------------	---------------

OPTION CODE	KEY COLOR	
2	BLACK	

NOTE: All orders keyed alike, standard. For more than one key code, replacement keys, or other special features, consult Customer Service Center.



Dimensions are shown: Inch (mm) Specifications and dimensions subject to change

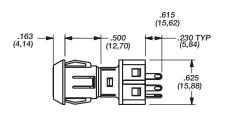


### LOCK TYPE



-----

5 TUMBLER LOCK WITH DETENT



OPTION CODE	LOCK COLOR	
2	BLACK	

### **LOCK FINISH**

PLASTIC LOCK WITH MATTE FINISH

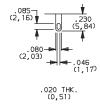


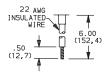
### TERMINATIONS -

03 SOLDER LUG WITH HOLE



WIRE LEAD



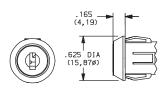


Black wire standard, other colors and lengths available, consult Customer Service Center. UL style 1015.

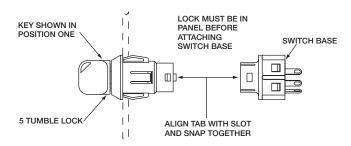
### LOCK STYLE



CONE SHAPED FACING

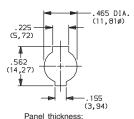


### **Switch and Lock Assembly Instructions**



NOTE: Switch installation is permanent. Switch cannot be removed from lock after assembly. Attempts to separate switch and lock may damage switch.

### PANEL MOUNTING



.050-.080 (1,27-2,03)



Dimensions are shown: Inch (mm) Specifications and dimensions subject to change



# **PF Series**

# 5 Tumbler Miniature Snap-in Switchlocks

### CONTACT MATERIAL

OPTION CODE	RoHS COMPLIANT*	RoHS COMPATIBLE*	CONTACT AND TERMINAL MATERIAL	RATING	
Q	YES	YES	SILVER <sup>2</sup>	POWER	4 AMPS @ 125 V AC or 28 V DC; 2 AMPS @ 250 V AC (UL/CSA).
В	YES	YES	GOLD <sup>1</sup>	LOW LEVEL/DRY CIRCUIT	0.4 VA MAX. @ 20 V AC or DC MAX.

<sup>\*</sup> Note: See Technical Data section of this catalog for RoHS compliant and compatible definitions and specifications.

All models • with all options when ordered with 'Q' contact material.

### **AVAILABLE HARDWARE**



Key Code: 041 PART NO. (ONE KEY) 334C1004102 BLACK

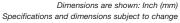
**Material:** Brass Finish: Nickel plate 6/6 Nylon insert molded head













 $<sup>^1</sup>$  CONTACTS & TERMINALS: Copper, with gold plate over nickel plate.  $^2$  CONTACTS & TERMINALS: Copper, silver plated (standard with all termination options).